

IMPORTANT INFORMATION

IMPORTANT

Thank you for choosing a Broilmaster Premium Gas Grill. This shelf kit has been designed to fit perfectly and function flawlessly – to provide years of service.

Please read the entire manual and compare the parts list to the parts provided with this kit before you begin the installation. If this shelf kit is missing any parts, contact your Broilmaster dealer. Keep this manual in a safe place to help you identify and order repair parts if they are ever required.

This manual covers the FKBLACK and FKSS front shelves. Refer to the illustration for your shelf, and follow the instructions carefully.

A CAUTION

These side shelves are designed to support approximately 25 pounds. Exceeding this weight limit may cause damage and void the warranty.

A CAUTION:

Parts may have sharp edges. Wear leather work gloves and handle parts carefully during unpacking, assembly and installation.

Thank you for purchasing a Broilmaster Grill Accessory.

Broilmaster takes pride in its reputation as the The Most Durable Grill Known to Man.

From its thick aluminum casting to its massive cooking grids, your Broilmaster is built to last. In fact we still make replacement parts for Broilmaster grills built more than 30 years ago.

Visit <u>www.broilmaster.com</u> and click on the Hall of Fame to see a sampling of our long-time customers. We hope you enjoy years of great meals prepared on your Broilmaster. And we hope to add your photo to the Hall of Fame one day.

Thank You!

Broilmaster is a registered trademark of

Empire Comfort Systems, Inc. 918 Freeburg Ave. Belleville, Illinois 62220 Telephone 800-851-3153

TABLE OF CONTENTS

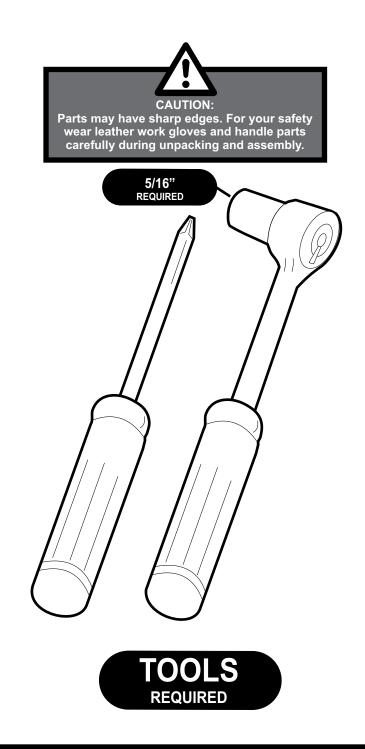
You have chosen the finest grill for your outdoor cooking pleasure. Please take time to read this entire manual before assembling your Broilmaster Grill Accessory

ASSEMBLY INSTRUCTIONS	5
FKBLACK-1 INSTALLATION INSTRUCTION	6-8
FKBLACK PARTS DIAGRAM	7
FKBLACK HARDWARE PACKAGE	7
FKBLACK ASSEMBLY	8
FKSS-1 INSTALLATION INSTRUCTION	9-11
FKSS PARTS DIAGRAM	
FKSS HARDWARE PACKAGE	
FKSS ASSEMBLY	
GRILL MAINTENANCE HISTORY	12
MASTER PARTS DISTRIBUTOR LIST	

ASSEMBLY INSTRUCTIONS

Before You Begin

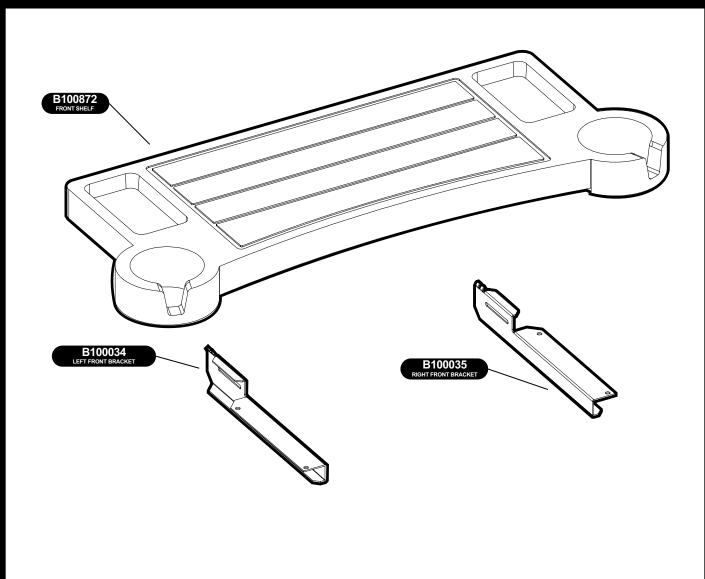
Compare the parts in the box to the parts list provided in this manual. If any are missing, contact your Broilmaster dealer before beginning assembly.





FKBLACK-1 SOLID SURFACE FRONT SHELF KIT

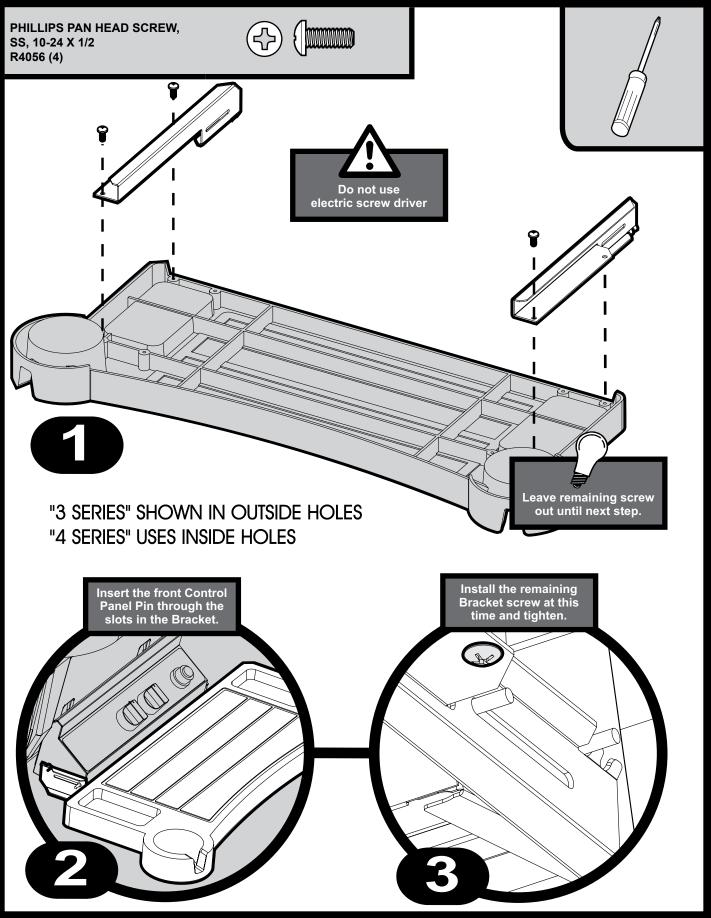
FKBLACK PARTS DIAGRAM

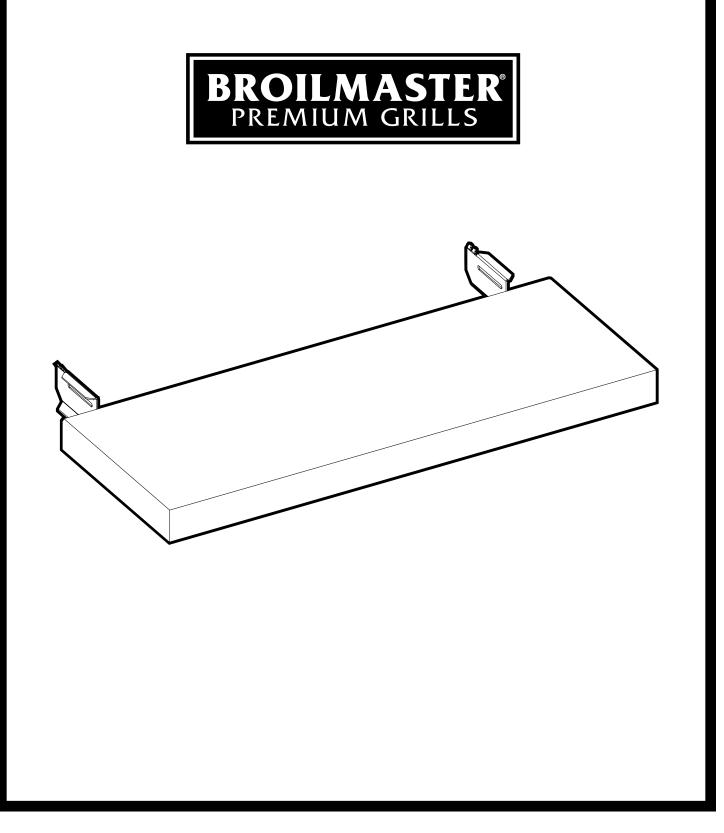


FKBLACK HARDWARE PACK - B102249



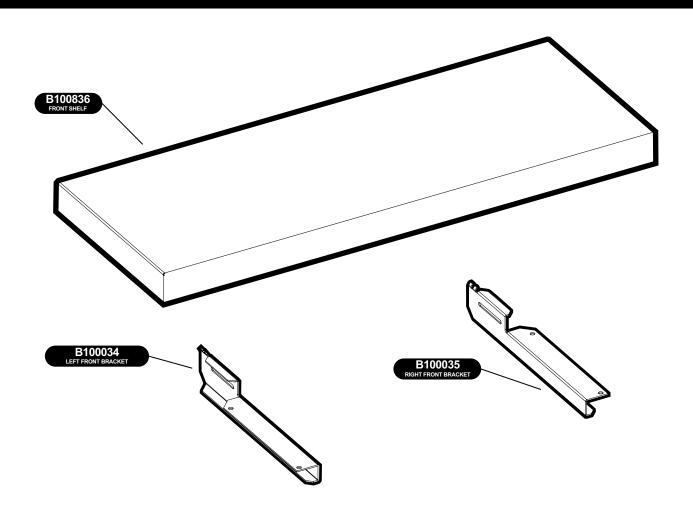
SOLID SURFACE DROP-DOWN SIDE SHELF INSTALLATION





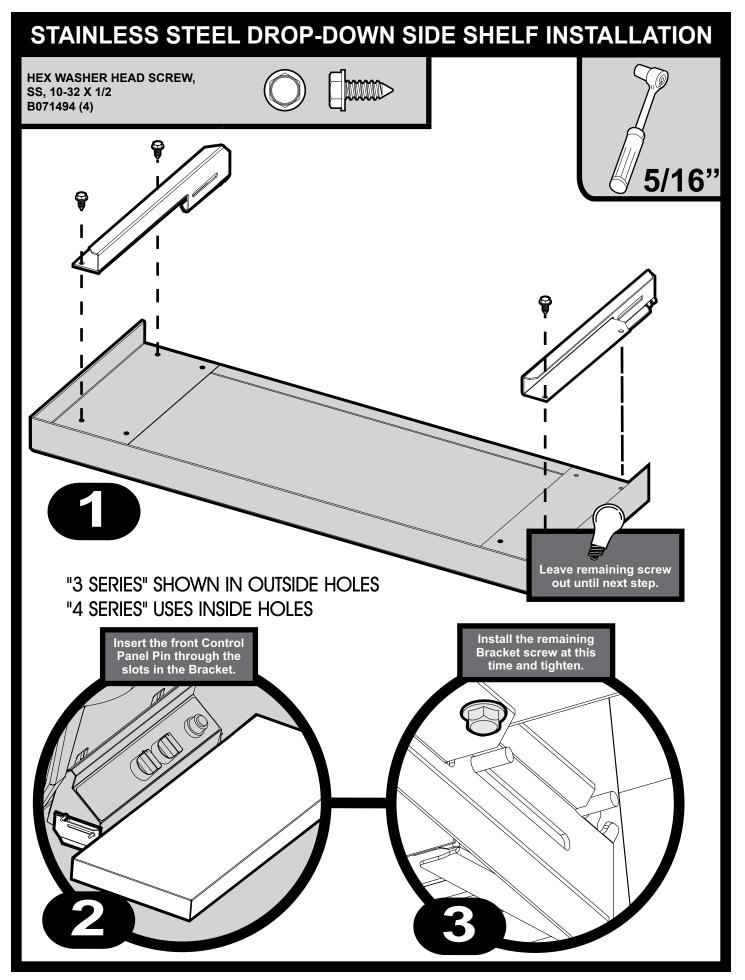
FKSS-1 STAINLESS-STEEL FRONT SHELF KIT

FKSS PARTS DIAGRAM



FKSS HARDWARE PACK - B100018





	GRILL MAINTENANCE HISTORY		
Date	Maintenance Performed		

MASTER PARTS DISTRIBUTOR LIST

To order parts under warranty, please contact your local Broilmaster dealer. See the dealer locator at www.broilmaster.com.

To provide warranty service, your dealer will need your name and address, purchase date and serial number, and the nature of the problem. Please keep your receipt to establish ownership and date of purchase.

To order parts <u>after the warranty period</u>, please contact your dealer or one of the Master Parts Distributors listed below.

The Master Parts Distributor list changes from time to time. For the current list go to <u>www.broilmaster.com</u> and click on the Parts button.

Note: Master Parts Distributors are independent businesses that stock the most commonly ordered repair parts.

Dey Distributing 1401 Willow Lake Boulevard	Victor Division of F. W. Webb Company 200 Locust Street
Vadnais Heights, MN 55101	Hartford, CT 06114
Phone: 651-490-9191	Phone: 860-722-2433
Toll Free: 800-397-1339	Toll Free: 800-243-9360
Website: www.deydistributing.com	Fax: 860-293-0479
Parts: Heater, Hearth and Grills	Toll Free Fax: 800-274-2004
	Websites: www.fwwebb.com & www.victormfg.com
	Parts: Heater, Hearth and Grills
East Coast Energy Products	Able Distributors
10 East Route 36	2501 North Central Avenue
West Long Branch, NJ 07764	Chicago, IL 60639
Phone: 732-870-8809	Phone: 773-889-5555
Toll Free: 800-755-8809	Toll Free: 800-880-2253
Fax: 732-870-8811	Fax: 773-466-1118
Website: www.eastcoastenergy.com	Website: www.abledistributors.com
Parts: Heater, Hearth and Grills	Parts: Heater

HOW TO ORDER REPAIR PARTS

Parts Not Under Warranty

Parts can be ordered through your Service Person, Dealer, or a Master Parts Distributor. See this page for the Master Parts Distributors list. For best results, the **service person or dealer** should order parts through the distributor. Parts can be shipped directly to the **service person/dealer**.

Warranty Parts

Warranty parts will need a proof of purchase and can be ordered by your Service Person or Dealer. Proof of purchase is **required** for warranty parts.

All parts listed in the Parts List have a Part Number. When ordering parts, first obtain the Model Number and Serial Number from the name plate on your equipment. Then determine the Part Number (**not** the Index Number) and the Description of each part from the following illustration and part list. Be sure to give all this information . . .

Model Number / Dealer____

Part Description _

Serial Number / Dealer Phone Number_____

_____Part Number _

Type of Gas (Propane or Natural) ____

Do not order bolts, screws, washers or nuts. They are standard hardware items and can be purchased at any local hardware store.

Shipments contingent upon strikes, fires and all causes beyond our control.

Your Broilmaster Premium Gas Grill is identified by model number, serial number, and gas type. This information is provided on a product identification label located on the grill's control panel. For your convenience, complete this section for future reference when contacting your dealer.



BROILMASTER

A Division of Empire Comfort Systems, Inc. 918 Freeburg Ave. Belleville, Illinois 62220 VISIT OUR WEB SITE AT WWW.broilmaster.com

If you have a general question about our products, please e-mail us at info@empirecomfort.com. If you have a service or repair question, please contact your dealer.